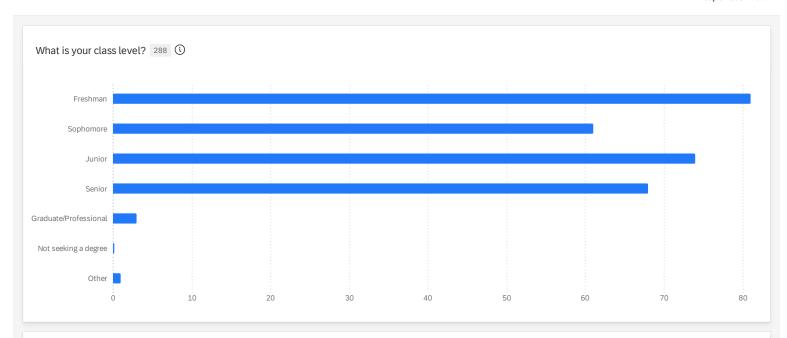
Responses: 290



- What is your class level?	Percentage	С
reshman	28%	
ophomore	21%	
unior	26%	
enior	24%	
iraduate/Professional	1%	
lot seeking a degree	0%	
other	0%	

Vhat is your class level?	Average	Minimum	Maximum	Cou
reshman	1.00	1.00	1.00	
Sophomore	2.00	2.00	2.00	(
lunior	3.00	3.00	3.00	7
Senior	4.00	4.00	4.00	6
Graduate/Professional	5.00	5.00	5.00	

what is your class level:	Average	Willimum	Waxiiiuiii	Count
Not seeking a degree	-	-	-	0
Other	7.00	7.00	7.00	1

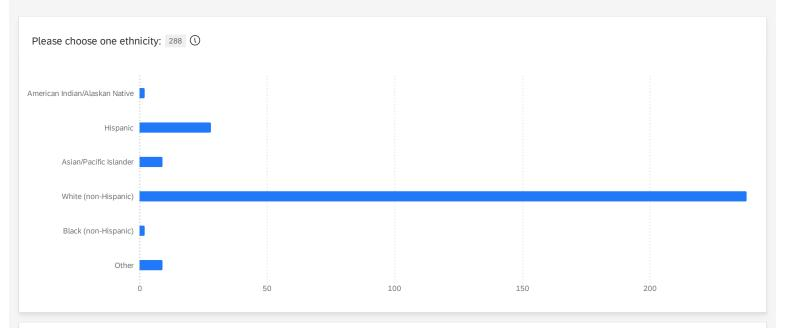
Minimum

Maximum

Count

Average

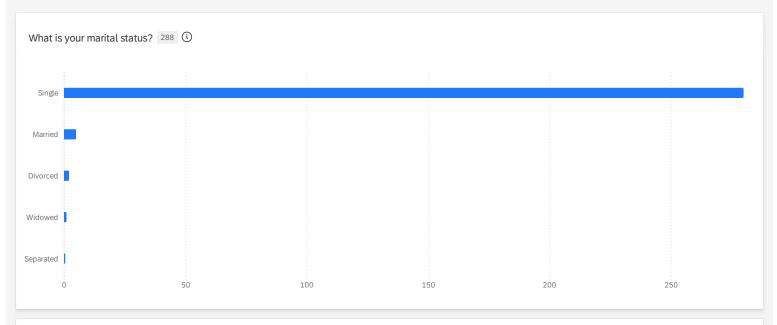
What is your class level?



Please choose one ethnicity: 288 ①						
3 Please choose one ethnicity:	Percentage	Count				
American Indian/Alaskan Native	1%	2				
Hispanic	10%	28				
Asian/Pacific Islander	3%	9				
White (non-Hispanic)	83%	238				
Black (non-Hispanic)	1%	2				
Other	3%	9				

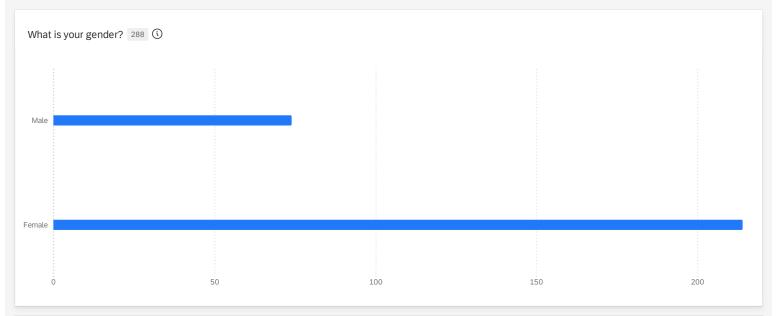
Please choose one ethnicity: 288 ①				
Please choose one ethnicity:	Average	Minimum	Maximum	Count
American Indian/Alaskan Native	1.00	1.00	1.00	2
Hispanic	2.00	2.00	2.00	28

Please choose one ethnicity:	Average	Minimum	Maximum	Count
Asian/Pacific Islander	3.00	3.00	3.00	9
White (non-Hispanic)	4.00	4.00	4.00	238
Black (non-Hispanic)	5.00	5.00	5.00	2
Other	6.00	6.00	6.00	9

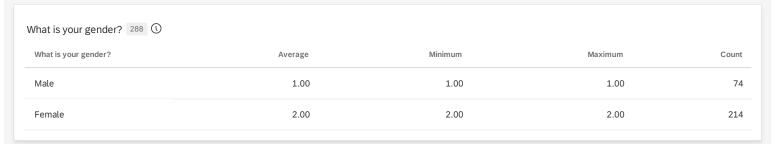


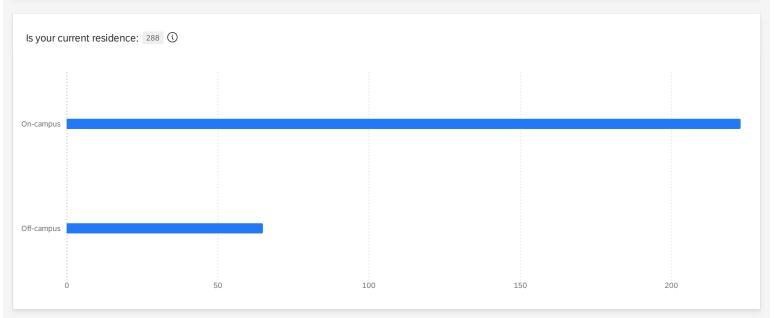
nat is your marital status? 288 ①		
What is your marital status?	Percentage	Cou
ingle	97%	28
Married	2%	
Divorced	1%	
Vidowed	0%	
Separated	0%	

Vhat is your marital status?	Average	Minimum	Maximum	Cour
ingle	1.00	1.00	1.00	28
Married	2.00	2.00	2.00	
Divorced	3.00	3.00	3.00	
Vidowed	4.00	4.00	4.00	
Separated	_	_	_	



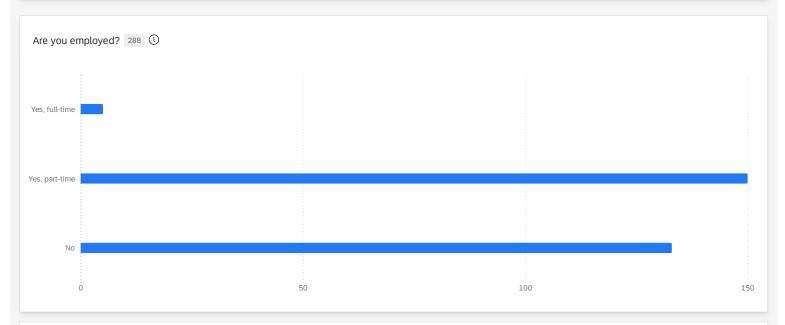
What is your gender? 288 ①		
5 What is your gender?	Percentage	Count
Male	26%	74
Female	74%	214





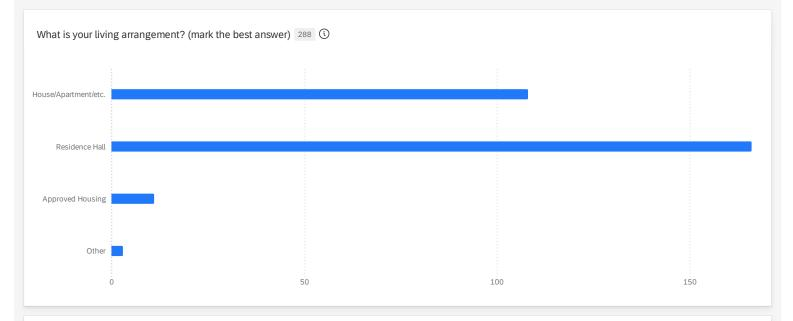
Is your current residence: 288 ①		
6 Is your current residence:	Percentage	Count
On-campus	77%	223
Off-campus	23%	65

Is your current residence: 288 ①				
Is your current residence:	Average	Minimum	Maximum	Count
On-campus	1.00	1.00	1.00	223
Off-campus	2.00	2.00	2.00	65



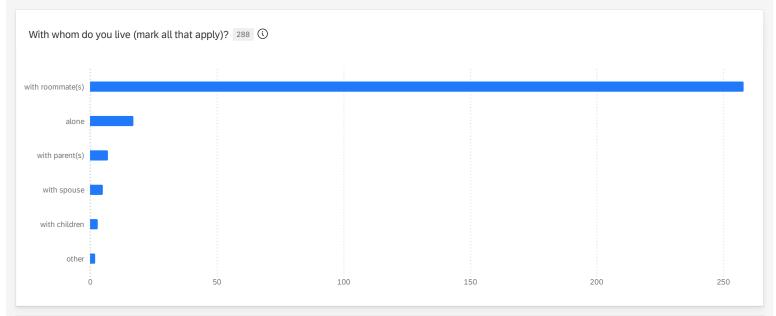
Are you employed? 288 🛈		
7 Are you employed?	Percentage	Count
Yes, full-time	2%	5
Yes, part-time	52%	150
No	46%	133

Are you employed? 288 (i)				
Are you employed?	Average	Minimum	Maximum	Count
Yes, full-time	1.00	1.00	1.00	5
Yes, part-time	2.00	2.00	2.00	150
No	3.00	3.00	3.00	133

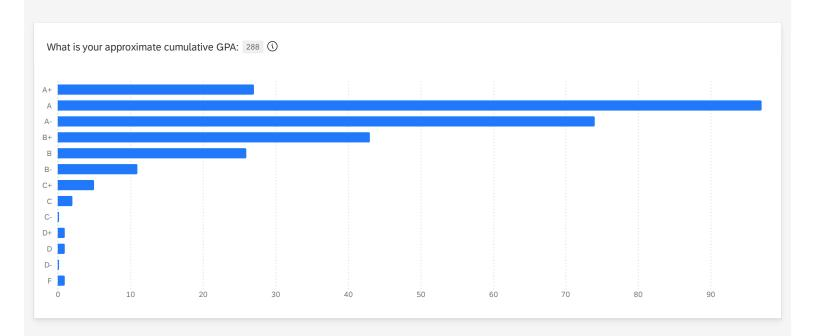


Percentage	Count
38%	108
58%	166
4%	11
1%	3
	38% 58% 4%

What is your living arrangement? (mark the best answer) 288 (1)				
What is your living arrangement? (mark the best answer)	Average	Minimum	Maximum	Count
House/Apartment/etc.	1.00	1.00	1.00	108
Residence Hall	2.00	2.00	2.00	166
Approved Housing	3.00	3.00	3.00	11
Other	4.00	4.00	4.00	3

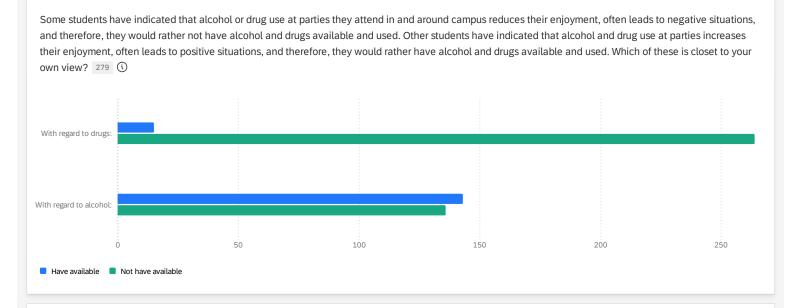


th whom do you live (mark all that apply)? 288 🛈		
With whom do you live (mark all that apply)?	Percentage	Соц
vith roommate(s)	90%	2
lone	6%	
vith parent(s)	2%	
vith spouse	2%	
vith children	1%	
ther	1%	



0 What is your approximate cumulative GPA:	Percentage	Cou
<b>\+</b>	9%	2
	34%	Ç
	26%	-
3+	15%	4
3	9%	:
3-	4%	:
C+	2%	
	1%	
>-	0%	
)+	0%	
	0%	
)-	0%	
	0%	

What is your approximate cumulative GPA:	Average	Minimum	Maximum	Cour
A+	1.00	1.00	1.00	2
A	2.00	2.00	2.00	Ç
4-	3.00	3.00	3.00	7
3+	4.00	4.00	4.00	2
3	5.00	5.00	5.00	2
3-	6.00	6.00	6.00	1
C+	7.00	7.00	7.00	
	8.00	8.00	8.00	
÷	-	-	-	
D+	10.00	10.00	10.00	
	11.00	11.00	11.00	
)-	-	-	-	
:	13.00	13.00	13.00	

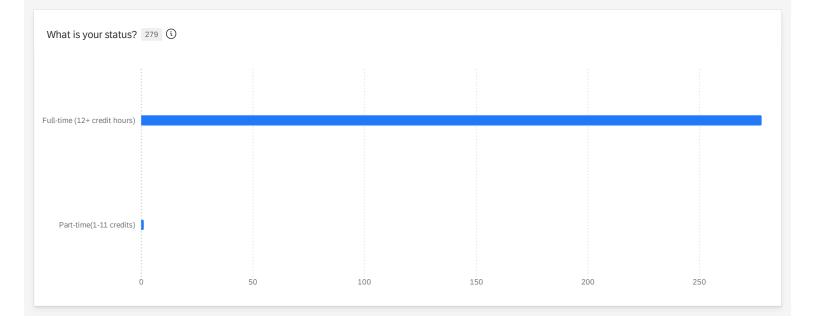


Some students have indicated that alcohol or drug use at parties they attend in and around campus reduces their enjoyment, often leads to negative situations, and therefore, they would rather not have alcohol and drugs available and used. Other students have indicated that alcohol and drug use at parties increases their enjoyment, often leads to positive situations, and therefore, they would rather have alcohol and drugs available and used. Which of these is closet to your own view? 279 ③

Some students have indicated that alcohol or drug use at parties they atten	Have available	Not have available
With regard to drugs:	15	264
With regard to alcohol:	143	136

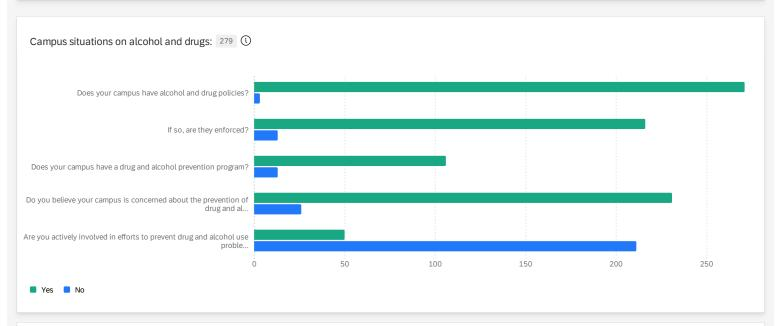
Some students have indicated that alcohol or drug use at parties they attend in and around campus reduces their enjoyment, often leads to negative situations, and therefore, they would rather not have alcohol and drugs available and used. Other students have indicated that alcohol and drug use at parties increases their enjoyment, often leads to positive situations, and therefore, they would rather have alcohol and drugs available and used. Which of these is closet to your own view? 279 ①

Some students have indicated that alcohol or drug use at parties they atten	Average	Minimum	Maximum	Count
With regard to drugs:	1.95	1.00	2.00	279
With regard to alcohol:	1.49	1.00	2.00	279



What is your status? 279 ①		
12 What is your status?	Percentage	Count
Full-time (12+ credit hours)	100%	278
Part-time(1-11 credits)	0%	1

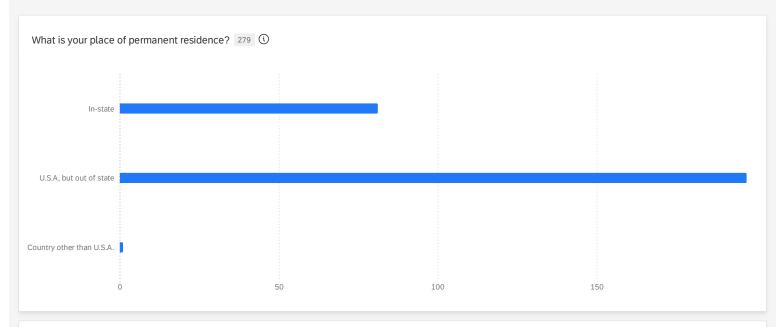
What is your status? 279 (1)				
What is your status?	Average	Minimum	Maximum	Count
Full-time (12+ credit hours)	1.00	1.00	1.00	278
Part-time(1-11 credits)	2.00	2.00	2.00	1



Campus situations on alcohol and drugs: 279 (i)		
Campus situations on alcohol and drugs:	Yes	No
Does your campus have alcohol and drug policies?	271	3
If so, are they enforced?	216	13
Does your campus have a drug and alcohol prevention program?	106	13
Do you believe your campus is concerned about the prevention of drug and al	231	26
Are you actively involved in efforts to prevent drug and alcohol use proble	50	211

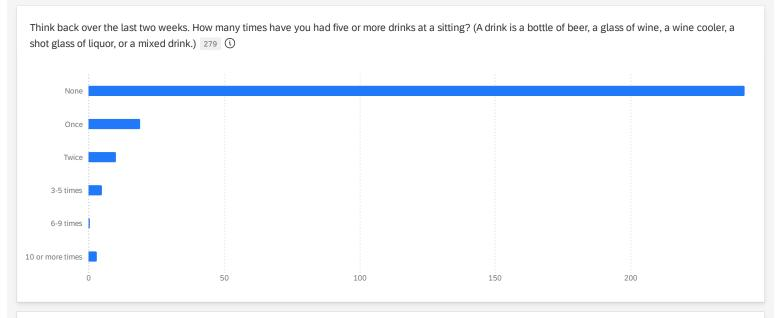
Campus situations on alcohol and drugs: 279				
Campus situations on alcohol and drugs:	Average	Minimum	Maximum	Count
Does your campus have alcohol and drug policies?	1.01	1.00	2.00	274

Campus situations on alcohol and drugs:	Average	Minimum	Maximum	Count
If so, are they enforced?	1.06	1.00	2.00	229
Does your campus have a drug and alcohol prevention program?	1.11	1.00	2.00	119
Do you believe your campus is concerned about the prevention of drug and al	1.10	1.00	2.00	257
Are you actively involved in efforts to prevent drug and alcohol use proble	1.81	1.00	2.00	261



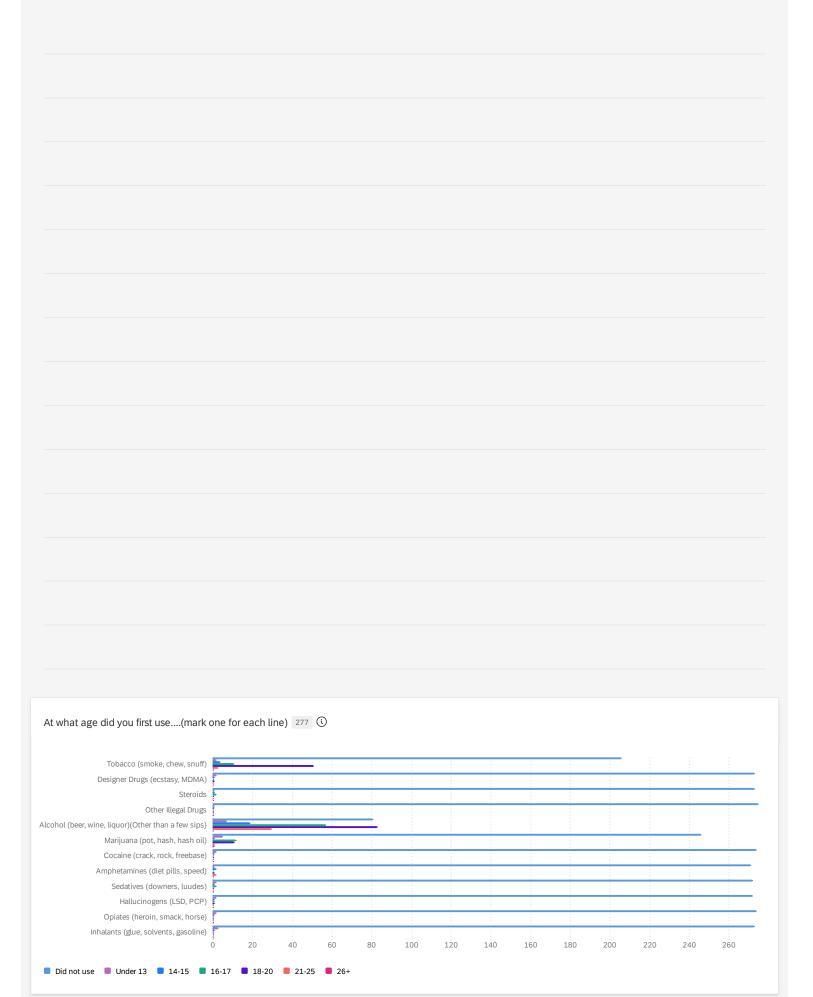
What is your place of permanent residence? 279 ①		
14 What is your place of permanent residence?	Percentage	Count
In-state	29%	81
U.S.A, but out of state	71%	197
Country other than U.S.A.	0%	1

What is your place of permanent residence?	279 (i)			
What is your place of permanent residence?	Average	Minimum	Maximum	Count
In-state	1.00	1.00	1.00	81
U.S.A, but out of state	2.00	2.00	2.00	197
Country other than U.S.A.	3.00	3.00	3.00	1



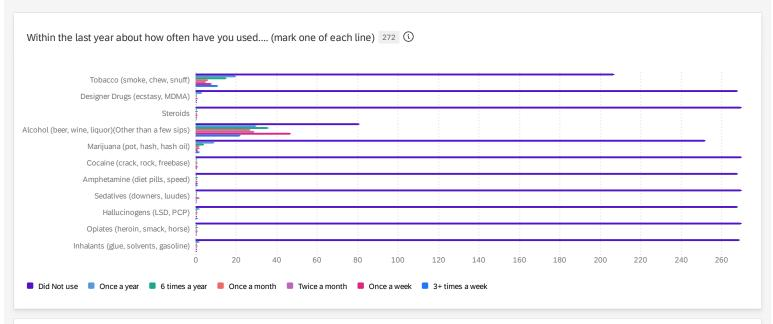
Think back over the last two weeks. How many times have you had five or more drinks at a sitting? (A drink is a bottle of beer, a glass of wine, a wine cooler, a shot glass of liquor, or a mixed drink.) 279 (1) 15. - Think back over the last two weeks. How many times have you had five or more drinks at a sitting? (A drink is a Percentage Count bottle of beer, a glass of wine, a wine cooler, a shot glass  $% \left\{ 1,2,\ldots,n\right\}$ of liquor, or a mixed drink.) 87% 242 None 7% Once 19 Twice 4% 10 3-5 times 5 2% 6-9 times 0% 0 10 or more times 1% 3

Think back over the last two weeks. Ho shot glass of liquor, or a mixed drink.)		nore drinks at a sitting? (A drink is a	bottle of beer, a glass of wine, a wi	ne cooler, a
Think back over the last two weeks. How many times have you had five or mor	Average	Minimum	Maximum	Count
None	1.00	1.00	1.00	242
Once	2.00	2.00	2.00	19
Twice	3.00	3.00	3.00	10
3-5 times	4.00	4.00	4.00	5
6-9 times	-	-	-	0
10 or more times	6.00	6.00	6.00	3



At what age did you first use(mark one for each line)	Did not use	Under 13	14-15	16-17	18-20	21-25	26-
obacco (smoke, chew, snuff)	206	2	4	11	51	3	
Designer Drugs (ecstasy, MDMA)	273	2	1	0	1	0	
Steroids	273	1	1	2	0	0	
Other Illegal Drugs	275	1	1	0	0	0	
Alcohol (beer, wine, liquor)(Other than a ew sips)	81	7	19	57	83	30	
Marijuana (pot, hash, hash oil)	246	5	1	12	11	1	
Cocaine (crack, rock, freebase)	274	2	1	0	0	0	
Amphetamines (diet pills, speed)	271	1	2	0	1	2	
Sedatives (downers, luudes)	272	2	1	2	0	0	
Hallucinogens (LSD, PCP)	272	2	1	1	1	0	
Opiates (heroin, smack, horse)	274	2	1	0	0	0	
nhalants (glue, solvents, gasoline)	273	3	1	0	0	0	

At what age did you first use(mark one for each line	e) 277 (i)			
At what age did you first use(mark one for each line)	Average	Minimum	Maximum	Count
Tobacco (smoke, chew, snuff)	1.95	1.00	6.00	277
Designer Drugs (ecstasy, MDMA)	1.03	1.00	5.00	277
Steroids	1.03	1.00	4.00	277
Other Illegal Drugs	1.01	1.00	3.00	277
Alcohol (beer, wine, liquor)(Other than a few sips)	3.52	1.00	6.00	277
Marijuana (pot, hash, hash oil)	1.35	1.00	7.00	277
Cocaine (crack, rock, freebase)	1.01	1.00	3.00	277
Amphetamines (diet pills, speed)	1.07	1.00	6.00	277
Sedatives (downers, luudes)	1.04	1.00	4.00	277
Hallucinogens (LSD, PCP)	1.04	1.00	5.00	277
Opiates (heroin, smack, horse)	1.01	1.00	3.00	277
Inhalants (glue, solvents, gasoline)	1.02	1.00	3.00	277



Tobacco (smoke, chew, snuff) 207 20 15 6 5 8	Vithin the last year about how often nave you used (mark one of each i	Did Not use	Once a year	6 times a year	Once a month	Twice a month	Once a week	3+ times a week
Decigner Druge (perton) MDMA\ 259 2 0 0 1 0	obacco (smoke, chew, snuff)	207	20	15	6	5	8	11
pesigner brugs (ecstasy, MidwiA) 200 3 0 0 1	Designer Drugs (ecstasy, MDMA)	268	3	0	0	1	0	(

Mithin the last year about how often nave you used (mark one of each i	Did Not use	Once a year	6 times a year	Once a month	Twice a month	Once a week	3+ times a week
Alcohol (beer, wine, liquor)(Other han a few sips)	81	30	36	27	29	47	22
Marijuana (pot, hash, hash oil)	252	9	4	2	2	1	2
Cocaine (crack, rock, freebase)	270	0	0	1	0	1	(
Amphetamine (diet pills, speed)	268	0	1	0	1	1	:
Sedatives (downers, luudes)	270	0	0	0	2	0	(
Hallucinogens (LSD, PCP)	268	2	0	1	0	0	1
Opiates (heroin, smack, horse)	270	0	1	0	1	0	(
nhalants (glue, solvents, gasoline)	269	2	0	1	0	0	(

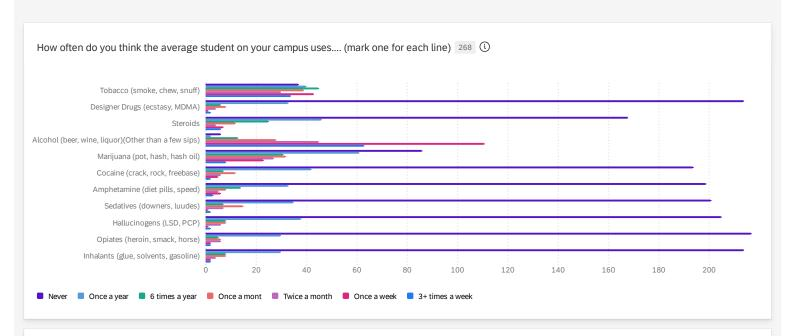
Within the last year about how often have you used (mark one of each li	Average	Minimum	Maximum	Соц
Tobacco (smoke, chew, snuff)	1.71	1.00	7.00	2
Designer Drugs (ecstasy, MDMA)	1.03	1.00	5.00	2
Steroids	1.02	1.00	5.00	2
Alcohol (beer, wine, liquor)(Other than a few sips)	3.45	1.00	7.00	2
Marijuana (pot, hash, hash oil)	1.18	1.00	7.00	2
Cocaine (crack, rock, freebase)	1.03	1.00	6.00	2
Amphetamine (diet pills, speed)	1.06	1.00	7.00	2
Sedatives (downers, luudes)	1.03	1.00	5.00	2
Hallucinogens (LSD, PCP)	1.04	1.00	7.00	2
Opiates (heroin, smack, horse)	1.02	1.00	5.00	2
nhalants (glue, solvents, gasoline)	1.02	1.00	4.00	2



During the past 30 days on how many							
lays did you have (mark one of each	0 days	1-2 days	3-5 days	6-9 days	10-19 days	20-29 days	All 30 day
obacco (smoke, chew, snuff)	235	16	4	6	2	3	
Designer Drugs (ecstasy, MDMA)	269	1	0	0	0	1	
Steroids	270	0	0	0	0	1	
alcohol (beer, wine, liquor)(Other han a few sips)	128	63	32	29	19	0	
Marijuana (pot, hash, hash oil)	261	6	1	1	2	0	
Cocaine (crack, rock, freebase)	269	1	0	1	0	0	
amphetamine (diet pills, speed)	268	1	0	1	0	1	
Sedatives (downers, luudes)	270	0	0	1	0	0	
Hallucinogens (LSD, PCP)	269	1	0	0	0	0	
Opiates (heroin, smack, horse)	269	1	0	0	0	0	
nhalants (glue, solvents, gasoline)	270	0	0	0	0	1	

Tobacco (smoke, chew, snuff) 1.35 1.00 7.00	
	27
Designer Drugs (ecstasy, MDMA) 1.02 1.00 6.00	27

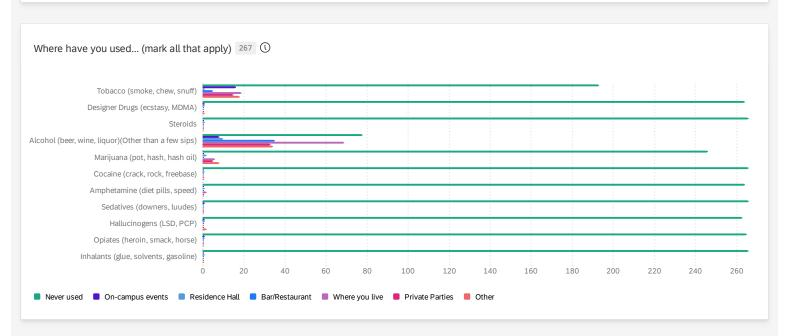
During the past 30 days on how many days did you have (mark one of each	Average	Minimum	Maximum	Count
Alcohol (beer, wine, liquor)(Other than a few sips)	2.07	1.00	5.00	271
Marijuana (pot, hash, hash oil)	1.07	1.00	5.00	271
Cocaine (crack, rock, freebase)	1.01	1.00	4.00	271
Amphetamine (diet pills, speed)	1.03	1.00	6.00	271
Sedatives (downers, luudes)	1.01	1.00	4.00	271
Hallucinogens (LSD, PCP)	1.03	1.00	7.00	271
Opiates (heroin, smack, horse)	1.03	1.00	7.00	271
Inhalants (glue, solvents, gasoline)	1.02	1.00	6.00	271



low often do you think the average tudent on your campus uses nark on	Never	Once a year	6 times a year	Once a mont	Twice a month	Once a week	3+ times a wee
obacco (smoke, chew, snuff)	37	40	45	39	30	43	3
Designer Drugs (ecstasy, MDMA)	214	33	6	8	4	1	
teroids	168	46	25	12	4	7	
clcohol (beer, wine, liquor)(Other nan a few sips)	6	2	13	28	45	111	(
Marijuana (pot, hash, hash oil)	86	61	31	32	27	23	
Cocaine (crack, rock, freebase)	194	42	7	12	6	5	
amphetamine (diet pills, speed)	199	33	14	8	5	6	
edatives (downers, luudes)	201	35	7	15	7	1	

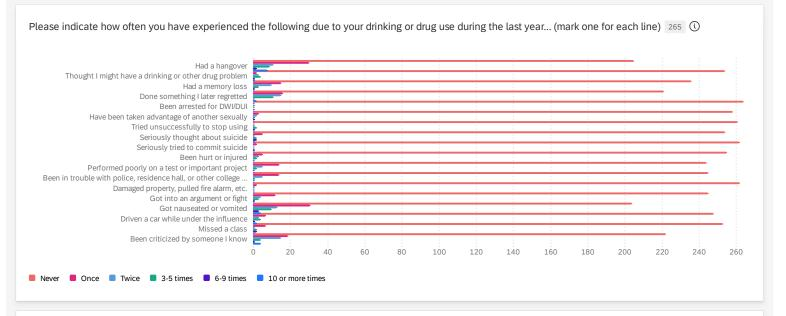
How often do you think the average student on your campus uses (mark on	Never	Once a year	6 times a year	Once a mont	Twice a month	Once a week	3+ times a week
Hallucinogens (LSD, PCP)	205	38	8	8	6	1	2
Opiates (heroin, smack, horse)	217	30	5	6	6	2	2
Inhalants (glue, solvents, gasoline)	214	30	8	8	4	2	2

How often do you think the average student on your campus uses (mark on	Average	Minimum	Maximum	Соц
Tobacco (smoke, chew, snuff)	3.93	1.00	7.00	2
Designer Drugs (ecstasy, MDMA)	1.38	1.00	7.00	2
Steroids	1.82	1.00	7.00	2
Alcohol (beer, wine, liquor)(Other than a few sips)	5.57	1.00	7.00	2
Marijuana (pot, hash, hash oil)	2.83	1.00	7.00	2
Cocaine (crack, rock, freebase)	1.57	1.00	7.00	2
Amphetamine (diet pills, speed)	1.57	1.00	7.00	2
Sedatives (downers, luudes)	1.52	1.00	7.00	2
Hallucinogens (LSD, PCP)	1.44	1.00	7.00	2
Opiates (heroin, smack, horse)	1.39	1.00	7.00	2
Inhalants (glue, solvents, gasoline)	1.40	1.00	7.00	2



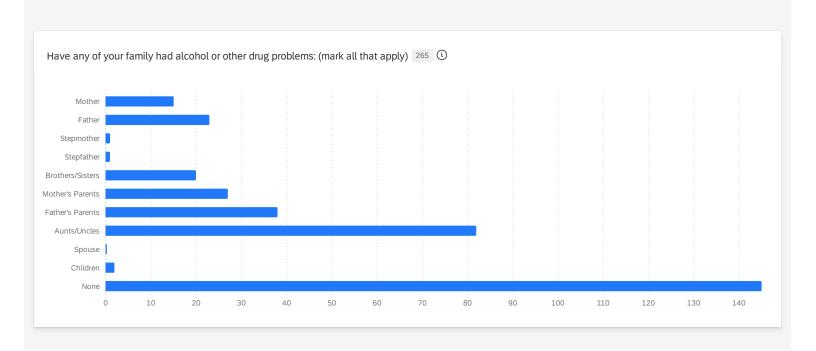
Where have you used (mark	k all that apply) 2	67 (1)					
Where have you used (mark all that apply)	Never used	On-campus events	Residence Hall	Bar/Restaurant	Where you live	Private Parties	Other
Tobacco (smoke, chew, snuff)	193	16	1	5	19	15	18
Designer Drugs (ecstasy, MDMA)	264	1	1	0	0	0	1
Steroids	266	0	1	0	0	0	0
Alcohol (beer, wine, liquor) (Other than a few sips)	78	8	10	35	69	33	34
Marijuana (pot, hash, hash oil)	246	0	2	0	6	5	8
Cocaine (crack, rock, freebase)	266	0	1	0	0	0	0
Amphetamine (diet pills, speed)	264	0	1	0	2	0	0
Sedatives (downers, luudes)	266	1	0	0	0	0	0
Hallucinogens (LSD, PCP)	263	1	1	0	0	0	2
Opiates (heroin, smack, horse)	265	1	1	0	0	0	0
Inhalants (glue, solvents, gasoline)	266	0	1	0	0	0	0

Where have you used (mark all that apply)	Average	Minimum	Maximum	Cour
Tobacco (smoke, chew, snuff)	2.09	1.00	7.00	26
Designer Drugs (ecstasy, MDMA)	1.03	1.00	7.00	26
Steroids	1.01	1.00	3.00	26
Alcohol (beer, wine, liquor)(Other than a few sips)	3.91	1.00	7.00	26
Marijuana (pot, hash, hash oil)	1.38	1.00	7.00	20
Cocaine (crack, rock, freebase)	1.01	1.00	3.00	26
Amphetamine (diet pills, speed)	1.04	1.00	5.00	26
Sedatives (downers, luudes)	1.00	1.00	2.00	26
Hallucinogens (LSD, PCP)	1.06	1.00	7.00	26
Opiates (heroin, smack, horse)	1.01	1.00	3.00	26
nhalants (glue, solvents, gasoline)	1.01	1.00	3.00	26

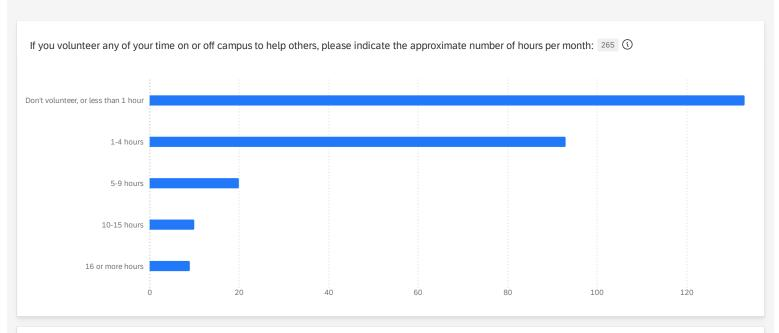


Please indicate how often you have experienced the following due to your dr	Never	Once	Twice	3-5 times	6-9 times	10 or more time
Had a hangover	205	30	11	9	2	
hought I might have a drinking or other drug problem	254	2	3	4	1	
Had a memory loss	236	15	10	3	1	
Done something I later regretted	221	16	15	11	0	
Been arrested for DWI/DUI	264	0	1	0	0	
Have been taken advantage of another sexually	258	3	2	1	1	
ried unsuccessfully to stop using	261	0	1	2	1	
Seriously thought about suicide	254	5	1	2	2	
Seriously tried to commit suicide	262	2	0	0	1	
Been hurt or injured	255	5	3	2	0	
Performed poorly on a test or important project	244	14	5	2	0	
Been in trouble with police, residence nall, or other college authorities	245	14	5	1	0	
Damaged property, pulled fire alarm, etc.	262	2	1	0	0	
Got into an argument or fight	245	12	4	3	1	
Got nauseated or vomited	204	31	13	10	3	
Driven a car while under the influence	248	7	3	4	1	
Missed a class	253	7	1	2	2	
Been criticized by someone I know	222	19	15	4	1	

Please indicate how often you have experienced the following due to your dr	Average	Minimum	Maximum	Coun
Had a hangover	1.48	1.00	6.00	26
Thought I might have a drinking or other drug problem	1.11	1.00	6.00	26
Had a memory loss	1.18	1.00	5.00	26
Done something I later regretted	1.34	1.00	6.00	26
Been arrested for DWI/DUI	1.01	1.00	3.00	26
Have been taken advantage of another sexually	1.05	1.00	5.00	26
Tried unsuccessfully to stop using	1.05	1.00	5.00	26
Seriously thought about suicide	1.10	1.00	6.00	26
Seriously tried to commit suicide	1.02	1.00	5.00	26
Been hurt or injured	1.06	1.00	4.00	26
Performed poorly on a test or important project	1.11	1.00	4.00	26
Been in trouble with police, residence hall, or other college authorities	1.10	1.00	4.00	26
Damaged property, pulled fire alarm, etc.	1.02	1.00	3.00	26
Got into an argument or fight	1.12	1.00	5.00	26
Got nauseated or vomited	1.45	1.00	6.00	26
Driven a car while under the influence	1.15	1.00	6.00	26
Missed a class	1.09	1.00	5.00	26
Been criticized by someone I know	1.32	1.00	6.00	26



ave any of your family had alcohol or other drug problems: (mark all that apply) $265$ ①		
23 Have any of your family had alcohol or other drug problems: (mark all that apply)	Percentage	Cour
Mother	6%	1
Father	9%	2
Stepmother	0%	
Stepfather	0%	
Brothers/Sisters	8%	2
Mother's Parents	10%	2
Father's Parents	14%	3
Aunts/Uncles	31%	8
Spouse	0%	
Children	1%	
None	55%	14



approximate number of hours per month: 265 (1)	
Percentage	Count
50%	133
35%	93
8%	20
4%	10
3%	9
	50% 35% 8% 4%

f you volunteer any of your time on or off campus to help others, please i	Average	Minimum	Maximum	Cour
Don't volunteer, or less than 1 hour	1.00	1.00	1.00	13
L-4 hours	2.00	2.00	2.00	ç
5-9 hours	3.00	3.00	3.00	2
L0-15 hours	4.00	4.00	4.00	1
L6 or more hours	5.00	5.00	5.00	